

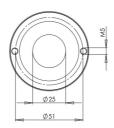
DE110 16Ω

HF Drivers - 1.0 Inches



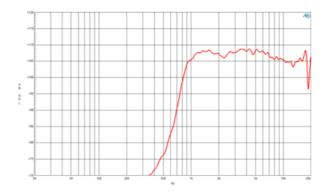


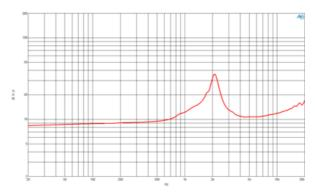




- 50 W continuous program power capacityUltra Compact 60mm diameter
- 1" horn throat diameter
- 36 mm (1.4 in) aluminium voice coil
- HT Polymer diaphragm2000 18000 Hz response
- 107 dB sensitivity

HF Drivers- 1.0 Inches





SPECIFICATIONS¹

Throat Diameter	25 mm (1.0 in)
Nominal Impedance	16 Ω
Minimum Impedance	10.9 Ω
Nominal Power Handling ²	25 W
Continuous Power $Handling^3$	50 W
Sensitivity ⁴	107.0 dB
Frequency Range	2.0 - 18.0 kHz
Recommended Crossover ⁵	2.0 kHz
Voice Coil Diameter	36 mm (1.4 in)
Winding Material	Aluminium
Inductance	0.14 mH
Diaphragm Material	HT Polymer
Flux Density	1.8 T
Magnet Material	Neodymium Ring

MOUNTING AND SHIPPING INFO

Two M5 holes 180° on 52 mn diameter	n (2.05 in)
Overall Diameter	60 mm (2.36 in)
Depth	35 mm (1.38 in)
Net Weight	0.32 kg (0.71 lb)
Shipping Units	8
Shipping Weight	3.2 kg (7.05 lb)
Shipping Box 235x235x165 mm (9	9.25x9.25x6.50 in)

REPLACEMENT DIAPHRAGM

MMDDE11016

Driver mounted on B&C ME 45 horn.
2. 2 hour test made with section. Diver mounted on B&C ME 45 norm.
Power norm test made with continuous pink noise signal (6 dB crest factor) within the range from the recommended crossover frequency to 20 kHz. Power calculated on rated minimum impedance.
Power on Continuous Program is defined as 3 dB greater than the Nominal rating.
Applied RMS Voltage is set to 4 V for 16 ohms Nominal Impedance.
12 dB/oct. or higher slope high-pass filter.